

# **600 Series Assemble Stand**

# **Purpose**

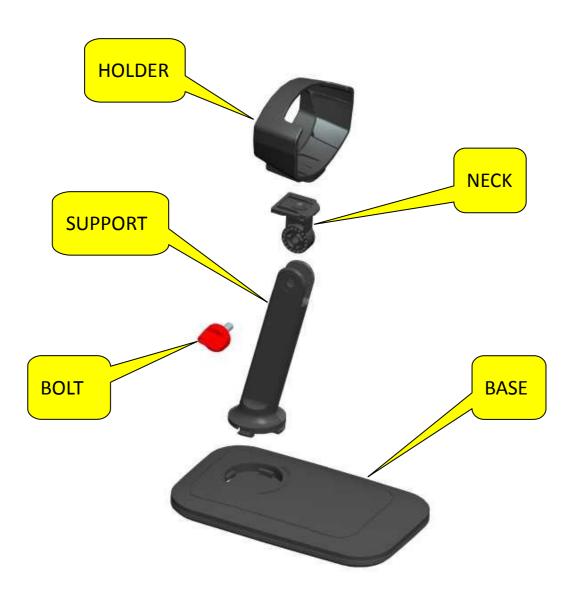
The document is aimed to illustrate the procedure of stand assembly for 600 series scanners.

### Scope

This document is applicable to SG6XX, SG6XXBT, LG6XX, LG6XXBT, IG6XX and IG6XXBT series scanners.

# Components

Each component of the stand is illustrated as following.




Document No: TSSOP130914-2 Version: V1.0 Data: 2015/09/14 Document Name: 600 Series Assemble Stand Technical Support Department

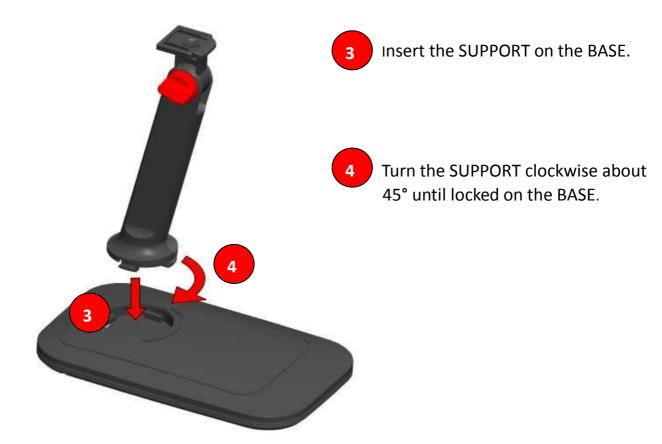


#### **Procedure**

Please follow the procedure below to assemble stand.



- Insert the NECK on the top of SUPPORT.
- Insert and secure the BOLT in the screw hole.



Document No: TSSOP130914-2
Document Name: 600 Series Assemble Stand

Version: V1.0 Data: 2015/09/14 Technical Support Department





Attach the HOLDER on the NECK.



Finish assembly.

Document No: TSSOP130914-2 Document Name: 600 Series Assemble Stand Version: V1.0 Data: 2015/09/14 Technical Support Department